

CONFIDENCE ASSURED[™]



Patented Thermomechanical Action (TMA®) for non-invasive, fractional treatments on all skin types.



The Sentient Tixel addresses many of the most popular aesthetic treatment areas in a single device.

Results

16 Peer Reviewed Publications



PROGRESSION PHOTOS OF A MEDIUM (10 MS) INTENSITY TREATMENT







Dr. Xavier Martens



4 Months After 4th Tx (No topical, Face 10/500, Periorbital 10/400)





Dr. Xavier Martens

2 Tixel Treatments 12/600

Immediate Post

Day 1









Day 2

Day 3



Fractional CO₂ performed 5 years before Tixel





Mark Joris

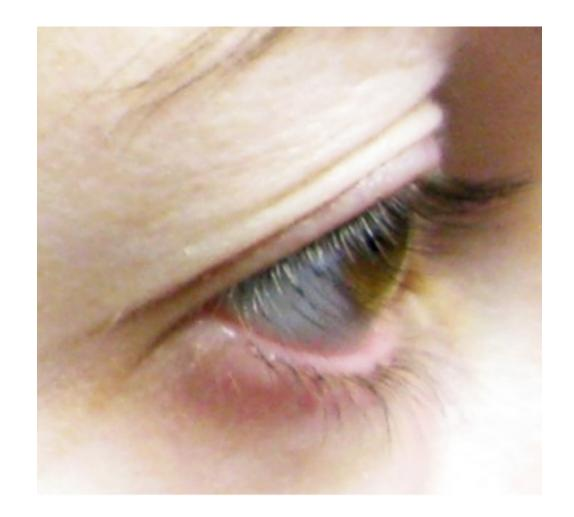
3 Treatments - 14/700





A. Alkantari

2 Tixel Treatments





Dr. Xavier Martens

3 Treatments





Steve Weiner, M.D

3 Treatments







Steve Weiner, M.D.





New York Laser Skin Surgery Center

3 Treatments @ 12 ms







Dr. Xavier Martens

2 treatments - 12 /400







7 Mos after 4 Tixel @ 14 ms 16 months post 4 txs



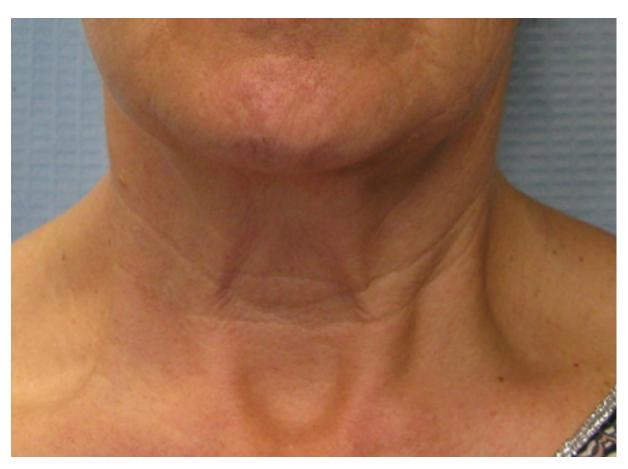


The Princess Injector

2 Treatments







Dr. Xavier Martens 7 Months After 4 Tx







Dr. Lehavit Akerman

2 Tx





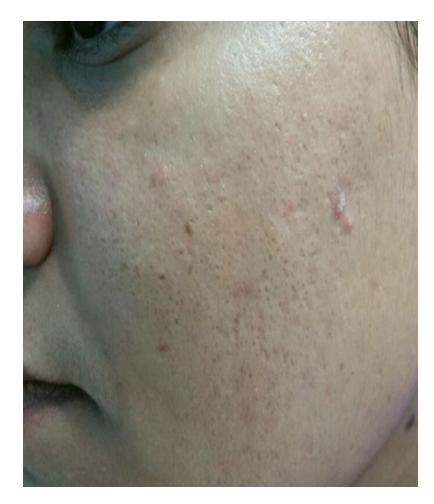
Dr. Seongjun Park

2 Tx - 8/500





Dr. Rasya Dixit



3 treatments





Joanne Staniforth

2 Tx at 8/500





Dr. Susan Khouw



4 Treatments- 3 txs @ 10 ms then
4th tx @ 14 ms on individual acne scars



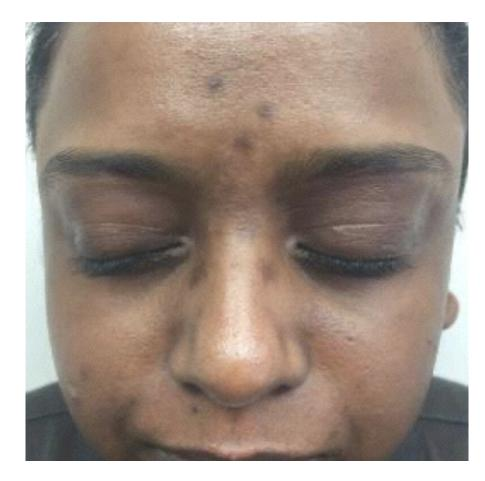




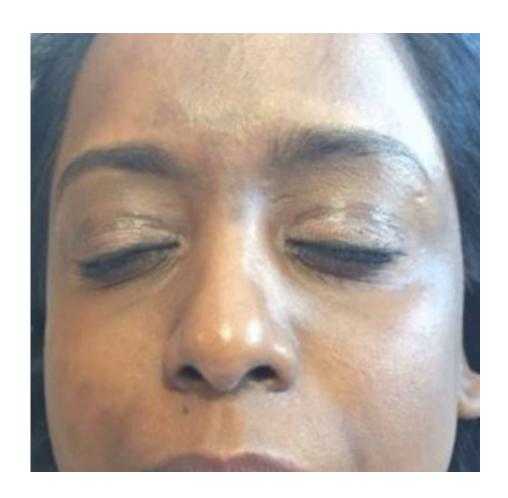
Joanne Staniforth

3 Tx - 6/500





Joanne Staniforth



3 Tx at 6/500

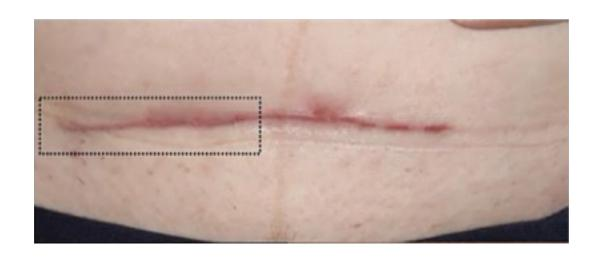




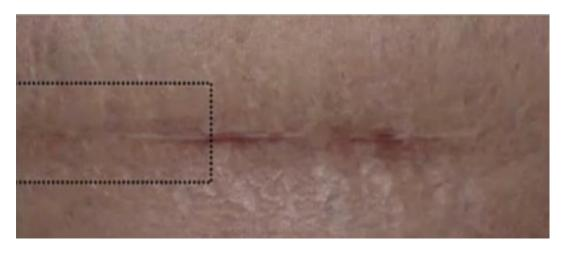
Lan Hsu, MD

2 treatments @14/800





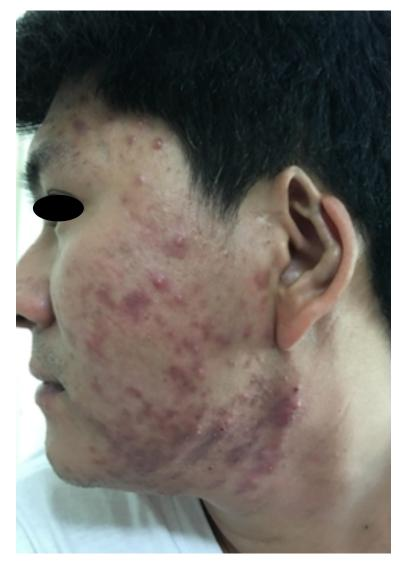
Dr. Ofir Artzi



Tixel then Topical 5FU- Left side

5FU Injections Right side





Dr. Diana Christy Manuel



3 Tixel treatments







Dr. Ofir Artzi

Tixel then Tranexamic Acid after





Dr. Roy Chio

1 Treatment then Tranexamic Acid After





Dr. Kateryn Perez Willis

Tixel then & Azelaic Acid after



Before

Dr. Ofir Artzi



1 Months After



1 Treatment then abobotulinumtoxin





Dr. Artzi Ofir



5 Treatments- then triamcinalone



WHAT ABOUT YOUR PRACTICE?

ROI tool for Tixel

Change yellow	box inputs to estimat	e annualized revenue	
New Patients per Month (a)	Average Number of Treatments	Average Price per Treatment (c)	Annualized Revenue* (a*b*c*12)
5	3	\$500	\$90,000
1	4	\$750	\$36,000
2.5	4	\$1,050	\$126,000
			\$0
			\$0
			\$0
		Annualized Revenue	\$252,000
\$1,400		Annualized payment	\$16,800
		Annualized profit*	\$235,200
		-	,
	New Patients per Month (a) 5 1 2.5 \$1,400 based on input variable ent revenue is recognized.	New Patients per Month (a) Average Number of Treatments (b) 5 3 1 4 2.5 4 \$1,400 Sased on input variables in the green boxes (tent revenue is recognized within the year (treatments)	Month (a) of Treatments (b) Treatment (c) 5 3 \$500 1 4 \$750 2.5 4 \$1,050 Annualized Revenue \$1,400 Annualized payment



CONFIDENCE ASSURED[™]